Instant Visibility with Project Management Templates for Microsoft 365

Presented by



Jonathan Weisglass BrightWork

Instant Visibility with Project Management Templates


AGENDA:

- Overview of BrightWork 365 for Microsoft 365
- Personal Options, Views & Charts
- Leveraging Business Process Flows & Forms for Project Management
- Giving Your Projects a Head Start With Content Templates

QUICK POLL

BrightWork 365 for Microsoft 365

The "What"



The "How" BrightWork365 Microsoft 00 BrightWork Microsoft 365 Power Platform 25 years experience Microsoft Teams Power Apps Project templates Power Bl SharePoint Online Azure Active Directory Power Automate Proven processes Start-Evolve Framework Microsoft Word, Excel, and OneNote Microsoft Dataverse Services and Support - THE COMPLETE PROJECT MANAGEMENT SOLUTION FOR MODERN PROJECT TEAMS, BUILT ON MICROSOFT 365 -

More "How"



START

Deliver Immediate Visibility & Control



EVOLVE

Grow Organisational Project Management

The BrightWork Approach

Built into our Product with Templates

and

Designed into our Deployment Approach with Services

DEMO

Project and Portfolio Management

• • •										
👯 Power A	.pps 🗸 Brig	ghtWork 365 >							ନ ୪ + ୨ ୯	2
≡		o e — é —	+ 🗅	- @ }	8 — 0 —	0 — 8 —	₫ 🖾	~	- &	-
۵ 	~	Upgrade Test Active for 25 days						:		<u> </u>
☆	~		<	Draft	Submit	Review	Approve	Decide	Complete	
Request										
₽ ₽	_			_						
Manage										
合 品	-	• —	•				• • -	•••		
m —	-	• ——	• •			• •	•			
B			•			• •	_			
Δ	_									-
Report										
同 ————										
			•	_						
向										-
					•					
							•••			-
							•••			

P Projects 🗘 • ----

• —

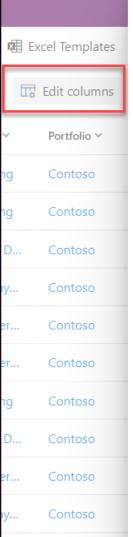
Personal Options

Set Personal Options

Change the default display settings to personalize Microsoft Dynamics 365, and manage your email templates.

General	Synchronization	Activities	Formats	Email Templates	Email Signature	es Email	Privacy	Languages	
Select yo	our home page an	d settings for (Get Started J	panes					
Default P	ane <	Default based o	on user role>		~	Default Tab		<default b<="" td=""><td>ased</td></default>	ased
Set the n	umber of records	shown per pa	ge in any lis	t of records					
Records F					~				
Select th	e default mode ir	n Advanced Fin	d						
Advanced	d Find Mode	Simple		ODetai	led				
Set the t	ime zone you are	in							
Time Zon	-	GMT) Coordinat	ed Universal	Time	~				
Select a	default currency								
Currency									
Support	high contrast set	tings							
Select thi	s option if you are	using the High	Contrast set	tings in your browser	or operating syst	em.			
Ena	able high contrast								

Personal Views & Charts



	E all	the set in the set of
	Ed	it columns: Projects
s	+ 4	dd columns 🦻 Reset to default
s	Abc	Name
	Abc	Project Reference
	-	Project Status
	Abc	Stage
	-	Priority
	-	Project Type
	-	Health Icon
	⊞	Project Manager
	⊞	Program
	⊞	Portfolio
	⊞	Template
	5	Created On
	5	Modified On

Add columns						
Project Related						
✓ Search	All					
🔠 (Deprecated) Stage Id						
Abd (Deprecated) Traversed Pa	ath					
123 % Complete						
def % Complete Comment						
🖽 Account						
🎛 Active Stage						
Actual to Date						
Actual to Date (Base)						
🗟 Approval Date						
Approval Requirements						
Approved Budget						
🖾 Approved Budget (Base)						
⊞ BPF						
Budget Assigned						
E Rudget Assigned (Reco)						

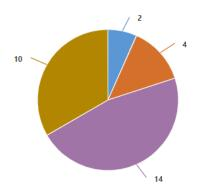
JW All Projects \sim							🗔 Edit columns	
0	Name 🗡	Project R 🗡	Project St 🗡	Stage ∽	Priority 🗡	Project Ty 🗡	Health Icon Ƴ	Pro
	Frozen Desserts for South	Proj-0012	In Prog	Develop	2. High	Strategic	•	ÉMO
	Powdered Cream Cheese	Proj-0010	In Prog	Scale-Up	2. High	Strategic	•	FM
	Frozen Desserts for Argen	Proj-0010	In Prog	Develop	2. High	Strategic	•	
	Powdered Cream Cheese	Proj-0010	In Prog	Scale-Up	2. High	Strategic	•	AH

 \times

All Projects \vee

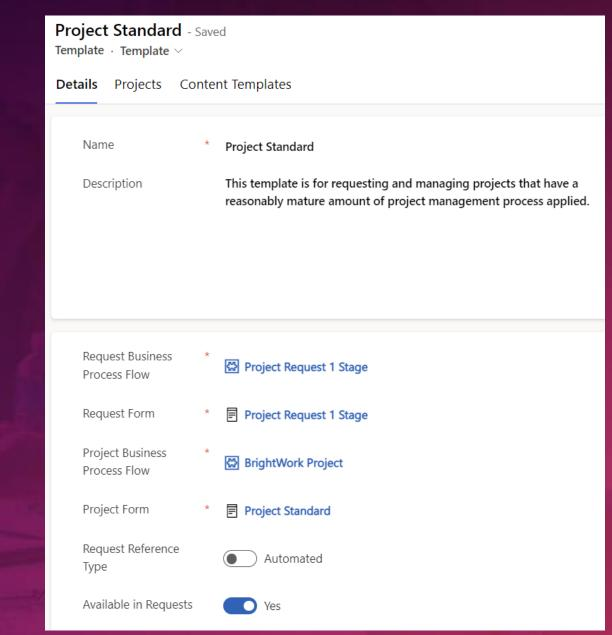


```
◄ ● (blank) ● 1. Very High ● 2. High ● 3. Mediun ►
```



\bigcirc	Name 🗸	Project
	Frozen Desserts for South	Proj-00
	Powdered Cream Cheese	Proj-00
	Frozen Desserts for Argen	Proj-00
	Powdered Cream Cheese	Proj-00
	Powdered Cream Cheese	Proj-00
	Frozen Desserts for Chile	Proj-00
	Move all Internal Servers t	Proj-00
	Refresh Remote Desktops	Proj-00
	Fabrikam Deployment	

Leveraging Business Process Flows & Forms



Content Templates

Content Templates ${\scriptstyle \smallsetminus}$

Name 🗸	Template 🗸
Content Template from Acme Solution Deployment 2:16 PM	Contoso Project Structured
Content Template from Website Redesign 2:16 PM	Contoso Project Standard
Content Template from Employee Onboarding 2:15 PM	Contoso Project Lite
Content Template from Widget Blue Product 2:15 PM	Contoso New Product Idea
Content Template from Widget Green Product Update 2:13 PM	Contoso Product Update
	Content Template from Acme Solution Deployment 2:16 PM Content Template from Website Redesign 2:16 PM Content Template from Employee Onboarding 2:15 PM Content Template from Widget Blue Product 2:15 PM





OUESTIONS?

Use the Question panel to ask questions

THANK YOU



For sales info contact: Adam Sheehan Tel: +1 617 631 9825 +353 91 412741 Email: asheehan@brightwork.com Our mission is to:

Make Project and Portfolio Management with Microsoft SharePoint and Microsoft 365 easier for our customers.

Project Management Success, Made Easy

BrightWork365

BrightWork 365 allows organizations to leverage the best of the Microsoft 365 ecosystem for project work and collaboration whilst maintaining a unified view of all projects.

As BrightWork 365 is configurable, organizations can add their processes and ways of working to the Microsoft 365 apps commonly used by their teams.







- THE COMPLETE PROJECT MANAGEMENT SOLUTION FOR MODERN PROJECT TEAMS, BUILT ON MICROSOFT 365 -



Introducing BrightWork 365 for Microsoft 365

- A Project Management Solution built for Microsoft 365.
 - Process <u>Requests</u> for new Projects
 - Manage <u>Projects</u>
 - Control **Portfolios** and **Programs**
- Uses the best of Microsoft 365 in a fully configurable solution.
 - Integrates with the Power Platform (Power Apps, Power Automate & Power BI), Microsoft Teams, Azure Active Directory, Word, Excel, OneNote etc. and SharePoint Online
 - BrightWork 365 Product page
- We are happy to assist with your deployment as needed.
 - BrightWork 365 Deployment page



Upgrading to BrightWork 365



Our approach to upgrading your BrightWork 365 solution includes:

- A pre-evaluation of your Microsoft 365 solution to facilitate a smooth upgrade process.
- Providing on-hand technical assistance during the upgrade process.
- Updating any processes to leverage and new features of the latest release.

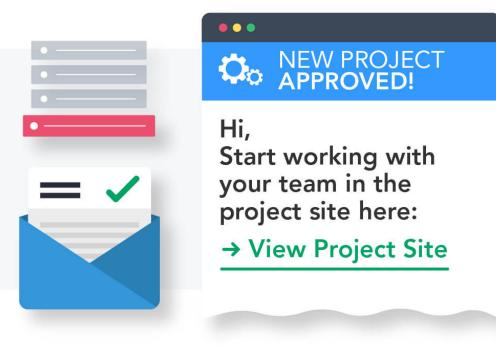
A member of our technical team will work with your Microsoft 365 administration team to upgrade your tenant to the latest version of BrightWork 365.

They will confirm the solution upgrade and answer any post-upgrade questions you may have.

Project Requests

BrightWork365

- Capture and manage new ideas from anyone in your organization in one solution.
- Improve project governance by approving and resourcing the right projects to support strategic goals.
- Get visibility into the project pipeline to inform business planning.
- Provide clarity about the objectives of the project to help project teams reach their goals.
- Streamline the decision process to get a fast start on key projects.



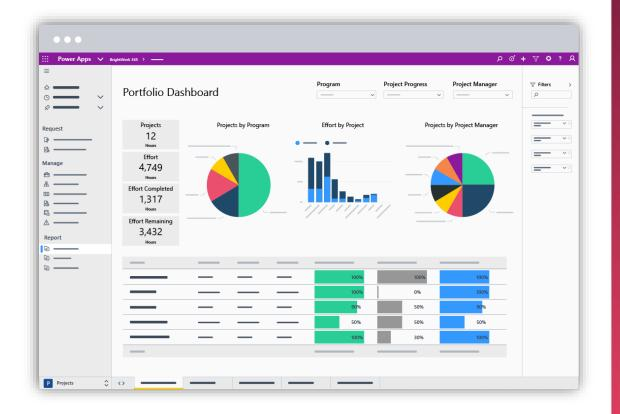
Manage Projects

- Save time during project setup with templates and stages.
- Streamline project set up by using the Microsoft 365 apps you are familiar with in one app.
- Improve project quality with stage gates, providing in-built checks at every project phase.
- Save time and reduce errors with automation.
- Ensure stakeholder satisfaction with a clear project charter, including acceptance criteria for deliverables.



Manage Portfolios

- See how portfolios are performing with at-a-glance, real-time reports.
- Take action quickly to address issues and keep projects on track.
- Visualize project data with interactive reports to understand complex information quickly.
- Reclaim lost time with fewer meetings and lengthy email chains.



DEPLOYMENT SERVICES

BrightWork365

- Your dedicated Customer Success Partner is with you at every step.
- The BrightWork 365 Start Service is based on our 3D Deployment (Design, Deliver, Deploy) approach.





BrightWork Customer Success stories

